



Northern Midlands Council 2014 election report

Table of contents

- Local Government Elections in Tasmania
- Report on the 2014 Northern Midlands Council Election
- List of Councillors following the 2014 elections
- Councillor results
- Mayor and Deputy Mayor results

Local Government Elections in Tasmania

Tasmania's local government elections were held in September-October 2014. These were the first all-in, all-out elections conducted since the enactment on 20 June 2013 of the *Local Government Amendment (Elections) Act 2013* and the making of the *Local Government (Number of Councillors) Order 2013*, the *Local Government (Number of Councillors) Order 2014* and the *Local Government (Elections) Order 2013*.

The effect of these was to defer the elections, originally scheduled for 2013, until 2014 when all councillors and aldermen, and mayors and deputy mayors, would be elected for a four year term ending in 2018. The terms of office of councillors elected in both 2009 and 2011 ended in 2014.

There was also a reduction in the number of councillors or aldermen to be elected to nine councils in 2014 (see statewide *Local government election report 2014* for further details).

The Tasmanian Electoral Commission (TEC) supervises the conduct of elections in accordance with the *Local Government Act 1993*. Elections by postal ballot have been held approximately biennially since 1994, with the next quadrennial elections due in October 2018.

Candidate information booklets and complete election results for the state are available from the TEC and are posted on the TEC website www.tec.tas.gov.au.

2014 Election timetable

Notice of election published

Nominations opened

Electoral rolls closed

Nominations closed

Nominations closed

Saturday 13 September

9am Monday 15 September

6 pm Thursday 18 September

12 noon Monday 29 September

Nominations announced

12 noon Tuesday 30 September

Ballot material received by electors 14–17 October Polling period 14–28 October

Close of poll 10 am Tuesday 28 October

Casual vacancies for councillor/alderman

Casual vacancies are filled by recount where possible, unless the vacancy occurs within 6 months of a forthcoming election. Only unelected candidates from the relevant election may contest a recount. If a recount is not possible, a by-election is held. A candidate elected at a recount or by-election serves until the next council election.

Elector polls

A council may hold an elector poll on any issue it determines. It may also be required to hold an elector poll following petitions from electors in accordance with Part 6 of the Act. A council is not bound by the result of an elector poll.

Electoral system

Voting in Tasmanian local government elections is not compulsory.

Elections for councillor positions are conducted using a system modelled on the Hare-Clark method of proportional representation used in Tasmanian House of Assembly elections.

Mayoral and deputy mayoral elections use a preferential system similar to that used for Tasmanian Legislative Council and federal House of Representatives elections.

Julian Type ELECTORAL COMMISSIONER May 2015

Report on the 2014 Northern Midlands Council Election

Elections were held for the positions of Mayor, Deputy Mayor and 9 Councillors, all for 4 year terms.

9 628 Northern Midlands electors were enrolled for the 2014 elections, comprising 9 480 (98.46%) from the State House of Assembly roll and 148 (1.54%) from the General Manager's roll.

61.75% of Northern Midlands electors returned their ballot papers in comparison with 54.58% statewide.

Northern Midlands Councillors following the 2014 elections

Mayor

DOWNIE, David

Deputy Mayor

GOSS, Richard

9 Councillors

DOWNIE, David

ADAMS, Dick

GOSS, Richard

LAMBERT, Janet

POLLEY, Michael

CALVERT, Andrew

KNOWLES, Mary

GONINON, lan

GORDON, Leisa

2014 LOCAL GOVERNMENT ELECTIONS

The candidates

| Northern Midlands Cou | enrolment 9 628 | |
|----------------------------|---------------------------------|---------------|
| Councillor | 10 candidates (9 to be elected) | |
| ADAMS, Dick * | | Longford |
| CALVERT, Andrew *^ | | Longford |
| DOWNIE, David *^ | | Campbell Town |
| GONINON, lan *^ | | Devon Hills |
| GORDON, Leisa * | | Conara |
| GOSS, Richard *^ | | Longford |
| KNOWLES, Mary *^ | | Rossarden |
| LAMBERT, Janet *^ | | Devon Hills |
| POLLEY, Michael * | | Longford |
| THIRKELL-JOHNSTON, Vanessa | | Cressy |
| Mayor | 2 candidates | |
| ADAMS, Dick | | Longford |
| DOWNIE, David * | | Campbell Town |
| Deputy Mayor | 4 candidates | |
| GONINON, Ian | | Devon Hills |
| GOSS, Richard * | | Longford |
| KNOWLES, Mary | | Rossarden |
| LAMBERT, Janet | | Devon Hills |

^{*} denotes elected candidate
^ denotes seeking re-election

Northern Midlands Council - 2014 Councillor election

Polling closed at 10am 28 October 2014

Number to be elected: 9

Returning Officer: Damian Read

Electors enrolled: 9 628

Declarations returned: 5 945

Response rate: 61.75%

Declarations rejected: 88

Declarations admitted: 5 857

Rejection rate: 1.48%

Ballot paper adjustment: 0

Total ballot papers: 5 857

Formal Votes: 5 724

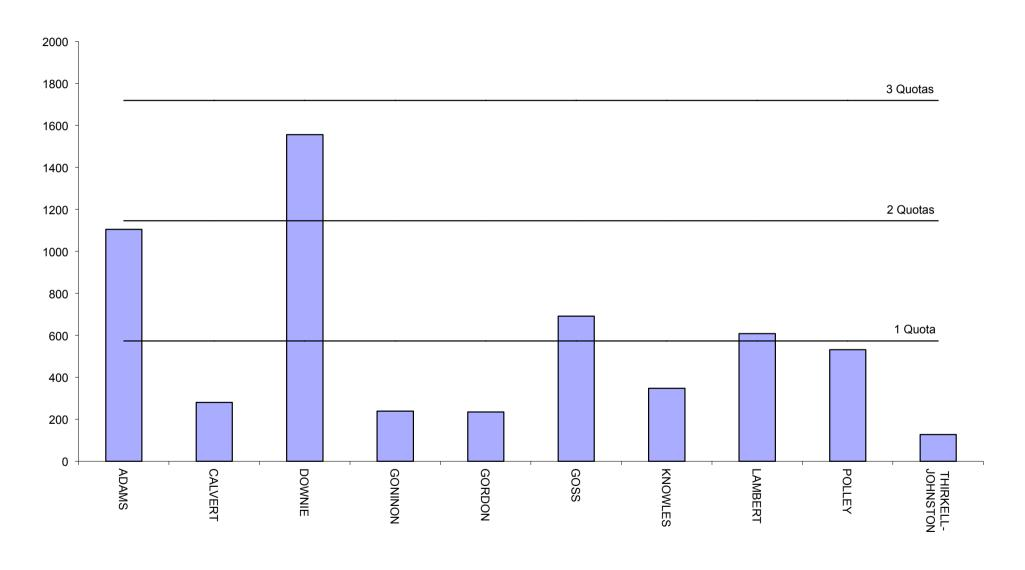
Informal ballot papers: 133

Informality rate: 2.27%

Quota = 573

| Count | ADAMS | CALVERT | DOWNIE | GONINON | GORDON | GOSS | KNOWLES | LAMBERT | POLLEY | THIRKELL-JOHNSTON | Votes L Exhausted b | oss (Gain) by Fraction | Total Votes | Remarks |
|-------|----------|---------|----------|---------|--------|----------|----------|---------|---------|-------------------|------------------------|---------------------------|-------------|--|
| 1 | 1105.00 | 281.00 | 1556.00 | 239.00 | 235.00 | 692.00 | 348.00 | 608.00 | 532.00 | 128.00 | | 0.00 | 5724.00 | DOWNIE elected 1, ADAMS elected 2, GOSS elected 3, LAMBERT elected 4 |
| 2 | | 317.76 | - 983.00 | 255.85 | 75.17 | | 176.25 | | 95.39 | 62.54 | | 0.04 | | DOWNIE's surplus distributed |
| | 1105.00 | 598.76 | 573.00 | 494.85 | 310.17 | 692.00 | 524.25 | 608.00 | 627.39 | 190.54 | _ | 0.04 | 5724.00 | POLLEY elected 5, CALVERT elected 6 |
| 3 | - 532.00 | | | 184.87 | 91.95 | | 179.09 | | | 76.06 | | 0.03 | | ADAMS' surplus distributed |
| | 573.00 | 598.76 | 573.00 | 679.72 | 402.12 | 692.00 | 703.34 | 608.00 | 627.39 | 266.60 | _ | 0.07 | 5724.00 | KNOWLES elected 7, GONINON elected 8 |
| 4 | | | | | 65.51 | - 119.00 | | | | 53.48 | | 0.01 | | GOSS' surplus distributed |
| | 573.00 | 598.76 | 573.00 | 679.72 | 467.63 | 573.00 | 703.34 | 608.00 | 627.39 | 320.08 | _ | 0.08 | 5724.00 | |
| 5 | | | | | 19.45 | | | - 35.00 | | 15.54 | | 0.01 | | LAMBERT's surplus distributed |
| ' | 573.00 | 598.76 | 573.00 | 679.72 | 487.08 | 573.00 | 703.34 | 573.00 | 627.39 | 335.62 | _ | 0.09 | 5724.00 | |
| 6 | | | | | 28.45 | | | | - 54.39 | 25.93 | | 0.01 | | POLLEY's surplus distributed |
| | 573.00 | 598.76 | 573.00 | 679.72 | 515.53 | 573.00 | 703.34 | 573.00 | 573.00 | 361.55 | _ | 0.10 | 5724.00 | |
| 7 | | - 25.76 | | | 14.03 | | | | | 11.72 | | 0.01 | | CALVERT's surplus distributed |
| | 573.00 | 573.00 | 573.00 | 679.72 | 529.56 | 573.00 | 703.34 | 573.00 | 573.00 | 373.27 | _ | 0.11 | 5724.00 | |
| 8 | | | | | 72.52 | | - 130.34 | | | 57.81 | 0.00 | 0.01 | | KNOWLES' surplus distributed |
| | 573.00 | 573.00 | 573.00 | 679.72 | 602.08 | 573.00 | 573.00 | 573.00 | 573.00 | 431.08 | 0.00 | 0.12 | 5724.00 | GORDON elected 9 |

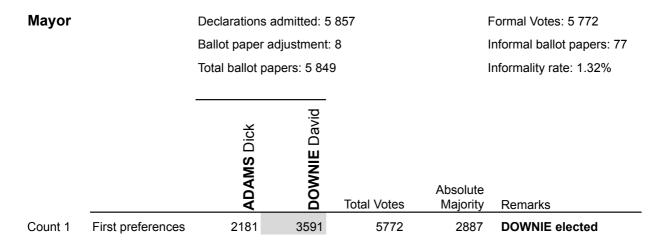
2014 Northern Midlands Councillor election - first preferences



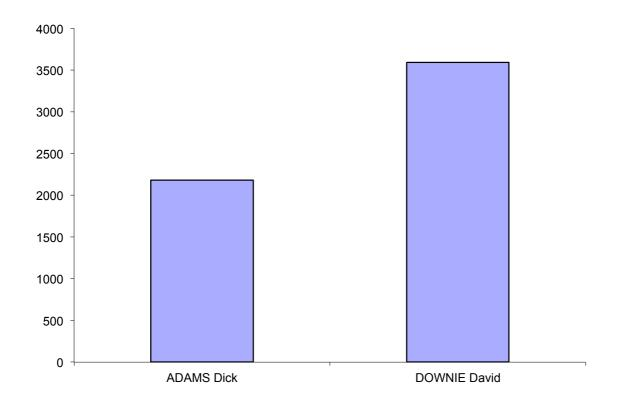
Northern Midlands Council

Polling closed at 10am 28 October 2014

Returning Officer: Damian Read



2014 Northern Midlands Mayor election - first preferences



Northern Midlands Council

Polling closed at 10am 28 October 2014 Returning Officer: Damian Read

Deputy Mayor

Declarations admitted: 5 857 Ballot paper adjustment: 0

Total ballot papers: 5 857

Formal Votes: 5 775 Informal ballot papers: 82 Informality rate: 1.40%

| | | GONINON lan | GOSS Richard | KNOWLES Mary | LAMBERT Janet | Exhausted | Total Votes | Absolute Majority | Remarks |
|---------|-------------------|-------------|--------------|--------------|---------------|-----------|-------------|----------------------|-------------------|
| Count 1 | Progress Total | 1117 | 2002 | 1109 | 1547 | 0 | 5775 | 2888 | First preferences |
| Count 2 | Votes transferred | 167 | 275 | -1109 | 582 | 85 | | | KNOWLES excluded |
| | Progress Total | 1284 | 2277 | 0 | 2129 | 85 | 5775 | 2846 | |
| Count 3 | Votes transferred | -1284 | 697 | _ | 460 | 127 | | | GONINON excluded |
| | Progress Total | 0 | 2974 | | 2589 | 212 | 5775 | 2782 | GOSS elected |

2014 Northern Midlands Deputy Mayor election - first preferences

